


#### Volume 7, Number 1


#### January 2023

The NMRA's *Turntable* is a monthly publication which, like a railroad turntable, will lead you in several directions on the internet.

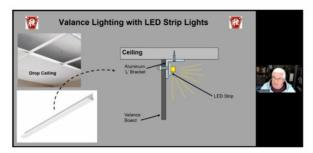
This e-publication is a collection of railroad and model railroad videos, podcasts, websites, and/or other information freely available on the internet that we think may be of interest to you. The NMRA claims no ownership of this information, nor do we endorse its creators or their websites. The *NMRA Turntable* will not promote individuals or their for-profit ventures.

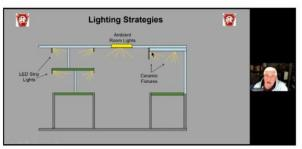
# **Lighting Your Layout**











# <u>Lighting Your Layout</u>


Layout Design Special Interest Group - Design and Construction Clinic - Lighting Your Layout presented by Bill Neale, MMR®.

#### MCR Division 8 Online Clinic

Stephen Priest
November 19, 2022

Division

Class One Model Works





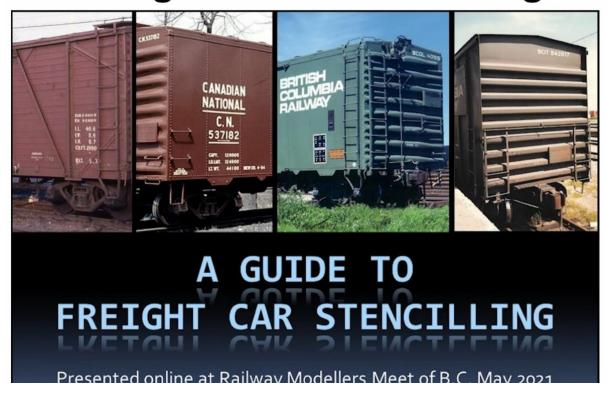




# Class One Model Works

Stephen Priest, MMR®, tells us all about the "new" Class One Model Works model railroad manufacturing company. A bit of history about how the company came to be in its present state, how the manufacturing process (from initial concept to final product) works, and what to expect in the very near future!

# Freight Car Stencilling



By Timothy J. Horton

# Freight Car Stencilling


Want to know what all that stencilling on freight cars means? Would you like to learn how to stencil freight cars more accurately? This video will share information on prototype freight car stencilling and how to ensure accurate stencilling for your models.

# Paper Kit Model Build











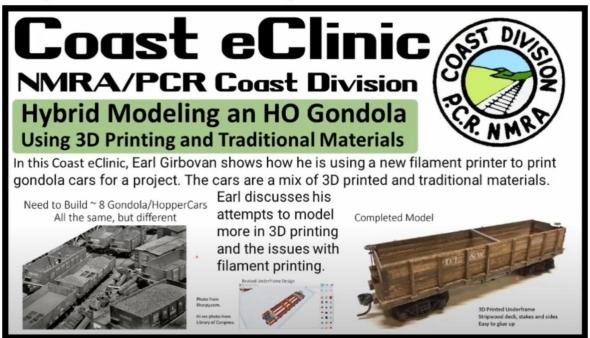


Paper Kit Model Build

Taking an already amazing paper building kit and turning it into an Ultra Realistic scene that could be mistaken for an actual location!

This is a laser cut paper model from Markenburg. Their kits not only look amazing, but they are very easy to put together and with a bit of extra detail and weathering they look extremely realistic.

# Hybrid Modeling an HO Gondola



### Hybrid Modeling an HO Gondola

Earl Girbovan, MMR®, does a clinic about a new project using a 3D printer to print a set of HO gondolas. In the end the final build is a hybrid of 3D printed framing with natural materials for finished surfaces. During the clinic, Earl discusses using a filament printer to print floor and side boards and why he decided to use wood for those components.

### 8 Week Model Railway Build


















## 8 Week Model Railway Build

Port Dinorwic is a micro-model railway set in a Welsh slate dock on the last day of mainline steam in 1960. It features OO standard and OO9 narrow gauge track with all 3D printed buildings and details.

Hornby's "A Model World" TV show will feature this layout on the first episode of series 2 on "Yesterday."

This micro-layout took 8 weeks, and Kathy Millatt, MMR®, shot over 2 days' worth of footage! It has been featured in 11 livestreams on her channel and has now been edited down to under 20 minutes!

### **Layout Operations 2018-2021**




















# **Layout Operations**

An overview of operations on Timothy J. Horton's N scale layout depicting the British Columbia Railway's Dawson Creek and Fort St. John Subdivisions from 2018 to 2021.

# Tips For Better Modeling









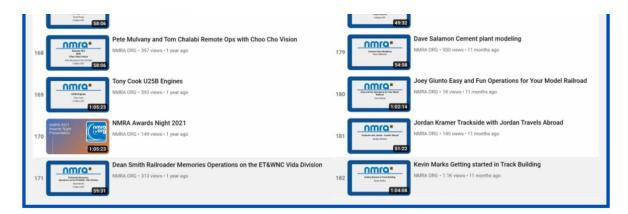


# Tips For Better Modeling

Lone Star Region Master Model Railroaders® Duane Richardson and Jeff Palmer show how judging your models for contests and merit can improve your skills.

# **NMRA-X CLINICS**





# These are but a few of the many NMRAx clinics available for viewing on our YouTube Channel!

### Cincinnati Division 7, Mid-Central Region



#### Cincinnati Division 7 Limited Edition Car

Using Accurail's 2200 Series ACF 2-Bay Covered Hopper as the basis, we are offering it in a Norfolk & Western repaint scheme. These cars are N&W class HC-46 and are from an original batch of fifty built by in 1966 by ACF with the Round Herald paint scheme. Subsequently some cars went through a general maintenance program and were repainted in the block N&W livery. Photos were found showing at least three of these cars (road numbers 170753, 170768 and 170794) were reweighed at some later date because that area is "patched out" on the car with the new data displayed. Those same photos place these three cars as being in service in 1992 and 2004. It is these three, highly unique, road numbers that Cincinnati Division 7 is now offering for sale as limited edition kits.

Pricing is \$25 per car, or a 3-car set at \$70. Shipping (via USPS Priority) is \$9.45 for one car and \$17.10 for two to three cars. Ohio residents, please add 7.8% sales tax on the total price of the kits and the shipping /handling fee. Customers outside the USA, please contact us for shipping arrangements and charges.


To order, please send <u>your email and phone</u> information along with a <u>check or money order</u> in US dollars, payable to Cincinnati Division 7, MCR, NMRA, to:

Cincinnati Division 7 Car Projects c/o Paul Maciulewicz 9151 Congress Court West Chester, Ohio 45069

### **Division 7 Limited Edition Car**

# **Getting Started in Operations**








Started in Operations

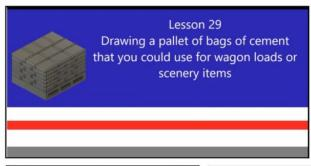


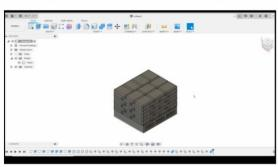


# **Getting Started in Operations**

In this video recorded for the Southeastern Region of the NMRA, Eric Smith talks about getting started in model railroad operations on your railroad, no matter how big or small your layout is. Apologies for the participant window on the screen, luckily it doesn't obscure the slides. If you'd like a copy of the slide deck, email editor@opsig.org and he'll get it sent out to you.

# Fusion 360 Tutorial for Drawing 3D Model Railway Scenery











**Drawing Model Railroad Scenery** 

A series of tutorials teaching you how to use Fusion 360 to be able to draw items ready to 3D print for your Model Railway.


In today's lesson Carl White shows you how to create a pallet loaded with bags of cement or sand.

In the next lesson in this series, you will be shown how to draw a Portacabin.

# The Use of Mirrors on a Model Railroad Layout









# The Use of Mirrors

David Yadock, MMR®, describes some of the common issues with using mirrors on a layout and then compares them to the correct methods of using mirrors. David will show lots of examples from his own layout where he uses mirrors in clever ways to give the appearance of large spaces.

David is the NMRA Achievement Program manager for the 4D PNR, so if you are a member of the PNR and are interested in pursuing a Golden Spike or a Master Model Railroad certificate in the 4D PNR, please contact David.

This video was recorded May 19, 2022, from the Eastside Clinic of the 4th Division, Pacific Northwest Region, of the National Model Railroad Association, aka 4D PNR of the NMRA.

# Athearn Genesis SD90MAC UP and ex-UP/NS with Tsunami 2 Sound











# Genesis 2.0 SD90MAC

In this video, James Wright reviews Athearn's the Genesis 2.0 SD90MAC locomotives with Tsunami 2 sound in both Union Pacific and Norfolk Southern's ex-Union Pacific paint schemes.

# Filling Seams For Beginners













# Filling Seams For Beginners

In this video Nigel of *Nigel's Modelling Bench* will show you how he deals with seams using different modelling products. He then moves onto removing the different products to see the varying results. You may notice that this is an airplane model, however filling in a seam or a gap applies to any model.

### The Cass Scenic Railroad












Cass Scenic Railroad

This is probably one of the most beautiful rail lines of the eastern United States. Plus, there are displays and museums here that are nothing short of incredible!

#### How a Diesel-Electric Loco Works











### How a Diesel-Electric Loco Works

Peer deep into the workings of a heavy-haul freight locomotive, rendered in full 3D!

# Model Railroad Meetup With New Tracks Modeling













# **Model Railroad Meetup**

This week *New Tracks Modeling* will feature Tom Ferrel with his series "Scratchbuilding a Layout", and Philip Crews, owner of Miniatures By Philip, is building one of his structures.

They also will have 2 build alongs in this episode; Bill Davis building the Walsh/Duncan Bay Window House by Berkshire Valley Models, and Jess Dozier building the Log Boat at Lame Deer Mill by Hangman Creek Diorama.

#### **Continuing Special Segments:**

- Tips and Tricks with Henry Primas
- Scratchbuilding Bits n Pieces with Gary Shurgold
- Workshop Tips & Tricks with Bob Davidson
- NMRA Divisions and Local Clubs

# TLR-Twin Cities Division Discussion About Operations





### **Discussion About Operations**

Discussion about operations. A recap of an operating session at the North Metro Model Railroad Club. Special guest Heath from *HumanityJunction* joins the guys to talk about his first ever operating session.

As it happens, Heath has just run his second operating session and has some comments on how that went in this video: "Nothing Goes as Planned | Operations on the Riverside Transfer" which can be found <u>here</u>.

Heath says: "I had high hopes for my second operations session on the Riverside Transfer, but my experience did not pan out as expected. This video is a Live Stream edit highlighting my fight with my layout, locomotives, turnouts and anything and everything that could go wrong. Is this a bloopers video?"

# **NMRA's Partnership Program**

# PARTNERSHIP PROGRAM NMRA members can log in and click on the Benefits tab to view the NMRA Partnership Program. Please patronize all of our

Bear Creek Model
Railroad, LLC
Building Your Model Railroad
CatzPaw Innovations
Clever Models, LLC
Coastmans Scenic Products
Colorado Model Railroad
Museum

Colorado Model Railroad
Museum
CMR Products, LLC
Daylight Sales (Merchandise)
Deepwoods Software
Deluxe Materials
Digikeijs
Dwarvin Enterprises, Ltd
East Coast Circuits
Feight Studios
Gatorfoam
Great Decale!

K.I.S.S. Method, Inc. LaBelle Woodworking Co. **LARC Products** Logic Rail Technologies **MAC Rail** Micro-Mark **Mine Mount Models** miniprints MinuteMan Scale Models **Model Railroad Benchwork Model Train Catalogue Modelers Decals & Paint Motrak Models** MRC (Model Rectifier Corp) **Nick and Nora Designs** Northlandz **NScale Works by Mike Holly** Old West Scenery

partners for some fantastic discounts as an NMRA member!

**Scale Model Plans Scalecoat Paint Scenery Solutions Showcase Miniatures Team Track Models** The N Scale Architech The Old Depot Gallery **Tichy Train Group Touch of the Brush Model** Weathering Train Installations, LLC Train Show, Inc. **Trainmasters TV/Model Railroad Hobbyist Store** TRAINZ.com **TSG Multimedia UGEARS** Unroal Details

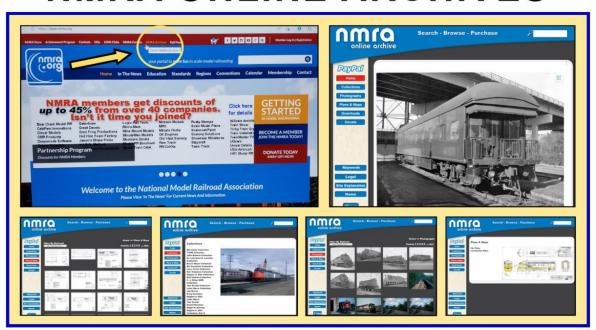
**USA Airbrush Supply/** Badger Airbrush WiFi Model Railroad, LLC

[ New Partners in RED\* ] Jan 2023

# Partnership Program

The NMRA Partnership Program is a member benefit that truly has a tangible payback. We've partnered with model railroad manufacturers of all sizes, giving them exposure on our website in return for receiving generous discounts for NMRA members all year long. Some provide members with special codes, others prefer a phone or email order, but all appreciate the additional business from our members. And of course, our members appreciate the extra savings...savings that can actually pay the cost of NMRA membership! Be sure to check back often as new Partners are being added all the time.

### NMRA ONLINE ARCHIVES



### NMRA ONLINE ARCHIVES

On your computer, the link above will take you to the NMRA's website (you do not need to login) which will bring you to the home page. At the top of the page in the red bar are the words: NMRA Archives which, by clicking on that, will take you to the NMRA Archives webpage.

Over 100,000 railroad related items have been donated to the NMRA over

the last 60 years. The NMRA Board of Directors, as steward of these collections, has looked for ways to make the archive more accessible. In the summer of 2010, the Diamond Club was established by the Board to provide funding needed to scan the NMRA's photographic and drawing collection and to create a website to display the scanned documents.

The images on this website are organized by type of original media and then by equipment or structure type. The images have metadata included, so the web archive is searchable. There is a list available on the website of the keywords used to classify and organize the images. There is also a list of railroad reporting marks provided on each page of thumbnails to help further refine searches.

Clicking on an individual image presents a more detailed view with additional metadata shown, when available. Placing your cursor over the detailed view will produce a magnifying glass effect, with even greater detail displayed. Full resolution image files, up to 5,100 pixels wide at 300 dpi, can be purchased online via PayPal. Once a purchase is completed, a link will be emailed with the instructions for download.

### Miles Hale, MMR<sub>®</sub> Teaches Lionel Strang About Yard Crew Hand Signals







### **Yard Crew Hand Signals**

This is but one of many videos located in the **NMRA Video Library** on the NMRA website where this video will be found. (You will need to log onto the NMRA website to get here.) Once you are in, type **Switchman's List** in the search box under the word **Title** and click on **Search** to get to this video. You can also just scroll through the pages to see what else may be of interest to you.

**Switchman's List** was produced by *TrainMasters TV Video* and features **NMRA Master Model Railroader® Miles Hale** teaching Lionel Strang about Yard Crew hand signals that were used on the prototype.

Many of these videos have been donated to the NMRA by *Model Railroader VIDEO Plus*, *TrainMasters TV Video*, and *The Model Railroad Academy*, along with a few from other sources.

Previous issues of the *NMRA Turntable* are available on the Turntable Archives page. You must first log in as a member at: <a href="nmra.org">nmra.org</a> After you are in the members-only section, then you must hover over 'Publications' on the menu bar, then 'NMRA Turntable', and then click on one of the list of back issues.

Editor: Paul Voelker, HLM

Executive Editor: Rick Coble

The NMRA Turntable is an official monthly production of the National Model Railroad Association, Inc. Publishing Department (Riley Triggs Manager). Its purpose is to introduce NMRA members to a selection of instructional videos and online publications that they may find of interest. If you know of an NMRA member who is not receiving this mailing, please direct them to here to update their email address. If you no longer wish to receive these mailings, please don't mark them as SPAM. Instead, click the Safe Unsubscribe link at the bottom of this page. ©2021 National Model Railroad Association, Inc., P.O. Box 1328, Soddy Daisy TN 37384.





